# **MARKET WRAP**



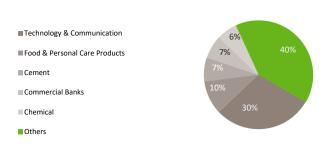
Source: PSX

KSE-100 Index		KSE-All Index		KSE-30 Index		KMI-30 Index		KMI-All Index	
257 mn	▲ 0.74%	602 mn	▲ 0.47%	130 mn	▲ 0.45%	132 mn	▲ 0.45%	352 mn	▲ 0.40%
90,864.09	668.58	57,924.43	273.14	28,555.42	128.28	136,950.3	608.50	39,504.11	156.18

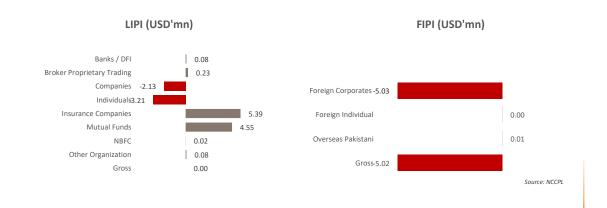
# **Market Summary**

The stock market maintained its buying spree on Tuesday and concluded the session in the green zone amid positive sentiments prevailing among the investors over rate cuts coupled with good corporate results. The Benchmark KSE-100 index made an intra-day high and low at 91,358.15 (1,162.64 points) and 90,449.41 (253.90 points) respectively while closed at 90,864.09 by gaining 668.58 points. PKR in today's interbank depreciated by Rs 0.0611 against USD and closed at Rs277.7423. The value of shares traded during the day was Rs28.197 billion. Market capitalization stood at around Rs11.763 trillion. Overall, trading volumes for the day increased to 602.36 million shares compared with Monday's tally of 566.21 million. WTL was the volume leader with 41.4 million shares, gaining Rs0.03 to close at Rs1.27. It was followed by SILK with 31.3 million shares, gaining Rs0.08 to close at Rs1.08 and PACE with 30.2 million shares, losing Rs0.28 to close at Rs5.73.





Volume Leaders ('000) Gainers (PKR) Losers (PKR) REDCO 1.00 WTL SSML SLLDEF SILK DWTMDEF KSTMDEF 30.209 PACE GUSMDEF POWER 25,619 PICT SLYTDEF FFL 24,810 FECTC JUBSDEF KEL 23,788 GLAXO LEUL 21.731 24.70 SSGC SHFAXD ACPLXD 16.943 SEARL AHLSD THCCLXD TRG IML QUETDEF -1.32 12.917 **PGLC** GSPMDEF -0.43



Abbasi and Company (Private) Limited

Source: PSX

# PORTFOLIO INVESTMENTS (SECTOR WISE)



## (USD' mn)

		Cement	Banks	Fertilizer	Food	E&P	омс	Power	Tech	Textile	Others	Gross
	Banks / DFI	-0.20	0.46	0.24	-0.02	-0.04	0.27	0.03	0.12	-0.09	-0.69	0.08
	Broker Proprietary Trading	0.08	-0.03	-0.31	-0.00	0.36	-0.03	0.07	0.12	0.09	-0.12	0.23
	Companies	-0.48	-0.48	0.02	0.01	-0.79	-0.17	-0.01	-0.15	-0.03	-0.03	-2.13
LIPI	Individuals	-0.57	-0.81	0.45	-0.26	-0.43	-0.59	-0.38	-0.37	-0.33	0.09	-3.21
Portfolio	Insurance Companies	-0.42	5.58	0.26	-0.00	0.12	0.03	-0.07	-0.13	-0.06	0.10	5.39
	Mutual Funds	0.43	0.48	0.04	0.06	0.67	0.25	0.47	0.45	0.25	1.44	4.55
	NBFC	0.00	0.00	-	0.00	0.01	-0.00	0.00	0.00	-0.01	0.01	0.02
	Other Organization	0.21	-0.01	0.00	0.18	-0.01	-0.08	-0.06	0.01	0.03	-0.19	0.08
	LIPI Total	-0.95	5.18	0.71	-0.03	-0.11	-0.32	0.06	0.04	-0.16	0.60	5.02

## (USD' mn)

		Cement	Banks	Fertilizer	Food	E&P	ОМС	Power	Tech	Textile	Others	Gross
<b>FIPI</b> Portfolio	Foreign Corporates	0.99	-5.04	-0.64	-	0.16	-0.06	-0.08	0.34	-	-0.70	-5.03
	Foreign Individual	-	-	-	-	0.00	0.00	-	0.00	-	-0.00	0.00
FOILIONO	Overseas Pakistani	-0.04	-0.15	-0.07	0.03	-0.05	0.38	0.03	-0.39	0.16	0.10	0.01
	Total	0.95	-5.18	-0.71	0.03	0.11	0.32	-0.06	-0.04	0.16	-0.60	-5.02

Source: NCCPL

Abbasi and Company (Private) Limited

# **INSIDER TRANSACTIONS**



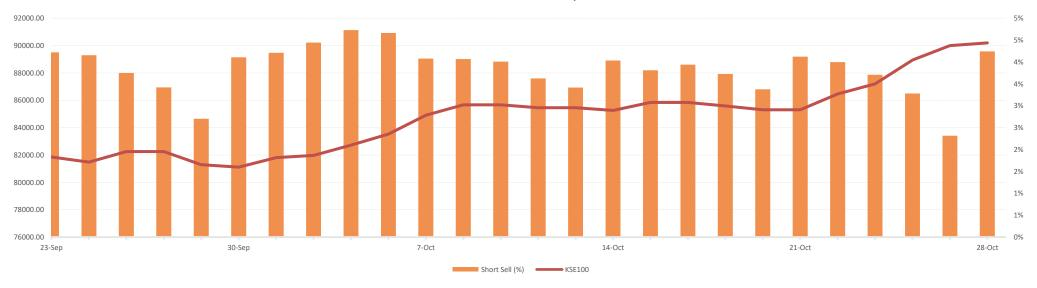
Sr. No.	Transaction Date	Symbol	Insider Name	Designation	Buy	Sell	Avg. Rate	Net Shares	Net Value
1	28/Oct/24	IBFL	Ibrahim Holdings (Pvt.) Limited	Substantial Shareholder	20,059	-	346.33	20,059	7,012,874
2	28/Oct/24	TRSM	Faisal Abdul Sattar Pakhali	Substantial Shareholder	92,591	-	3.82	92,591	353,698

Abbasi and Company (Private) Limited

# **FUTURES OPEN INTEREST**



## KSE-100 VS % Short Sell Of Total Open Interest



## Monday, October 28, 2024

Top 10 Short Sold Scrips	Short Sell Volume ('000)	% Of Open Interest	% Of Free Float	Last Day Short Sell Vol. ('000)	Change (%)
FFBL-NOV	579	53.96%	0.13%	277	109.2% ▲
SSGC-NOV	2,637	35.78%	0.86%	1,049	151.4% ▲
ATRL-NOVB	507	34.33%	1.19%	443	-
FFC-NOV	216	25.79%	0.03%	153	40.7% ▲
GHNI-NOV	227	24.40%	1.52%	188	21.1% 🛦
DGKC-NOV	1,199	20.93%	0.55%	1,228	2.4% ▼
OCTOPUS-NOV	133	19.00%	0.28%	139	4.0% ▼
PSO-NOVB	728	18.49%	0.34%	506	43.7% ▲
AIRLINK-NOVB	1,341	17.80%	1.36%	1,185	13.2% ▲
NRL-NOV	272	14.40%	1.03%	259	5.0% ▲

# **DISCLAIMER**

This report has been prepared by Abbasi & Company (Private) Limited and is provided for information purposes only. Under no circumstances, this is to be used or considered as an offer to sell or solicitation of any offer to buy. While reasonable care has been taken to ensure that the information contained therein is not untrue or misleading at the time of publication, we make no representation as to its accuracy or completeness and it should not be relied upon as such. From time to time, Abbasi & Company (Private) Limited and or any of its officers or directors may, as permitted by applicable laws, have a position, or otherwise be interested in any transaction, in any securities directly or indirectly subject of this report. This report is provided only for the information of professional advisers who are expected to make their own investment decisions without undue reliance on this report. Investments in capital markets are subject to market risk and Abbasi & Company (Private) Limited accepts no responsibility whatsoever for any direct or indirect consequential loss arising from any use of this report or its contents. In particular, the report takes no account of the investment objectives, financial situation, and needs of investors, who should seek further professional advice or rely upon their own judgment and acumen before making any investment. The views expressed in this report are those of Abbasi & Company (Private) Limited as a firm may have business relationships, including investment--banking relationships, with the companies referred to in this report. Abbasi & Company (Private) Limited or any officers, directors, associates or close relatives do not have a financial interest in the securities of the subject company (Private) Limited or any officers, directors, associates or close relatives are not currently serving or have served in the past three years as a director or officer of the subject company. Abbasi & Company (Private) Limited or any officers, directors, associates or close relatives have not received compensation from the subject company in the previous 12 months. The subject company currently is not, or during the 12-month period preceding the date of publication or distribution of this report, was not, a client of Abbasi & Company (Private) Limited. We have not managed or co-managed a public offering or any take-over, buyback or delisting offer of securities for the subject company in the past 12 months and/or received compensation for corporate advisory services, brokerage services or underwriting services from the subject company in the past 12 months. Abbasi & Company (Private) Limited does not expect to receive or intend to seek compensation for corporate advisory services or underwriting services from the subject company in the next 3 months All rights reserved by Abbasi & Company (Private) Limited. This report or any portion hereof may not be reproduced, distributed or published by any person for any purpose whatsoever.

#### **VALIDITY OF THE PUBLICATION OR REPORT**

The information may be subject to change without notice, its accuracy is not guaranteed, it may be incomplete or condensed and it may not contain all material information concerning the company, jurisdiction or financial instruments referred to in this report. The valuations, opinions, estimates, forecasts, ratings or risk assessments herein constitutes a judgment as of the date of this report and were based upon several estimates and assumptions and are inherently subject to significant uncertainties and contingencies. It can be expected that one or more of the estimates on which the valuations, opinions, estimates, forecasts, ratings or risk assessments were based will not materialize or will vary significantly from actual results. Therefore, the inclusion of the valuations, opinions, estimates, forecasts, ratings or risk assessments described herein is not to be relied upon as a representation and/or warranty by Abbasi & Company (Private) Limited and/or its other associated and affiliated companies, that:

- I. Such valuations, opinions, estimates, forecasts, ratings or risk assessments or their underlying assumptions will be achieved, and
- II. There is any assurance that future results or events will be consistent with any such valuations, opinions, estimates, forecasts, ratings or risk assessments stated therein

### **DEFINITION OF TERMS**

TP	Target Price	DDM	Dividend Discount Model	FCF	Free Cash Flows
FCFE	Free Cash Flows to Equity	FCFF	Free Cash Flows to Firm	DCF	Discounted Cash Flows
PE	Price to Earnings Ratio	PB	Price to Book Ratio	BVPS	Book Value Per Share
EPS	Earnings Per Share	DPS	Dividend Per Share	ROE	Return of Equity
ROA	Return on Assets	SOTP	Sum of the Parts	JPB	Justified Price to Book

Ratings are updated to account for any development impacting the economy/sector/company, changes in analysts' assumptions or a combination of these factors.

#### VALUATION METHODOLOGY

To arrive at our Target Price, Abbasi & Company (Private) Limited uses different valuation methods which include:

- I. Discounted Cash Flow Model
- II Dividend Discount Model
- III. Relative Valuation Model
- IV. Sum of Parts Valuation

### PREPARED BY

Muhammad Rashid Nawaz Phone: (+92) 42 38302028

Ext: 116

Email: haroon@abbasiandcompany.com

### RESEARCH DEPARTMENT

6 - Shadman, Lahore Phone: (+92) 42 38302028; Ext: 116, 117 Email: research@abbasiandcompany.com

web: www.abbasiandcompany.com

### **HEAD OFFICE**

6 - Shadman, Lahore Phone: (+92) 42 38302028

Email: support@abbasiandcompany.com web: www.abbasiandcompany.com